Analysis of Factors Influencing Delay in Budget Absorption at the General Inspectorate of the Ministry of Home Affairs

Christin Andriaty Universitas MercuBuana Jakarta, Indonesia *Dudi Permana Universitas MercuBuana Jakarta, Indonesia

Abstract:- there is a phenomenon that often happen about the lack of budget absorption in the beginning of year, but the absorption is forced in the end of year. The delay of budget absorption at ministry and institution are seen as poor government performance. The absorption of budget at the General Inspectorate of the Ministry of Home Affairs is seen from the target of realization from amount of spending, the budget realization of General Inspectorate of the Minister of Home Affairsin every years, it does not reach 100% from the target that has been planned.

The aim of this research is to study the influence of planning factor, administration factor, Human Resources Factor, goods/service procurement factor, and regulation factor against the delays of budget absorption. This research uses a quantitative approach and it is included in the type of *explanatory research*. The research population is an officer in the Office of the General Inspectorate of the Ministry of Home Affairs. This data analysis is done by approaching structural equation model (SEM) through measurement model using Smart PLS program version 3.

The results showed that planning factors, administrative factors, procurement factors for goods and services, also regulatory factors are proved to have a negative and significant effect on budget delays at the Inspectorate General of the Ministry of Home Affairs. Meanwhile, the Human Resources factor is proved insignificant to the delay in the budget at the Inspectorate General of the Ministry of Home Affairs.

Keywords:- Planning, Administration, Human Resource, Goods and ServicesProcurement and Regulation.

I. INTRODUCTION

State Budget (APBN) is the financial planning of the state government (annually) that is approved by the House of Representatives (DPR) and managed in an orderly manner, complying with regulations and laws, economically, transparently, effectively, efficiently, and responsibly taking into account propriety and sense of fairness.In the implementation of the state budget (APBN) is started from drafting and ratifying the budget implementation document called DIPA (List of Budget

Implementation Stuffing).drafting of DIPA by PA (Budget User) on the basis of the details of the state budget (APBN).The Working Unit is the executor from the Ministry of Finance, use of automatic molds from the system on the DIPA when its contents about performance information. details of expenses, withdrawal planning and estimated receipts, and recording whose function is the reference to the implementation of task force activities.

The implementation of activities are carried out based on the plan that can result in the establishment of regular absorption patterns, thus, it can provide certainty of the amount of withdrawal and time to draw up a good cash plan by the Minister of finance as The General Treasurer of the State. There is a frequent phenomenon regarding budgets that is not absorbed much at the beginning of the year, but it is forced to absorb them at the end of the year. Where is the delay in the absorption of the budget of the Ministry and Institutions is seen as poor governance performance. Budget absorption at the General Inspectorate of the Ministry of Home Affairs is seen from the target of realization of the Amount of Spending, General Inspectorate of the Home Affairs ministry, where is the realization in every years no reach 100% of the planned budget each year.

Table 1 The Report on Realization of Echelon I Budget of Inspectorate General of The Minister of Home Affairs

Year	Budget	Realization	%
2015	69,562,075,000	45,683,696,954	66%
2016	63,260,709,000	48,937,184,227	77%
2017	69,581,254,000	56,167,029,465	81%
2018	76,400,370,000	65,585,238,311	86%
2019	78,885,141,000	76,791,793,329	97%

Source: The Report on Realization of Echelon I Budget of Inspectorate General of The Ministry of Home Affairs

Based on the result of preliminary observation researcher for the delay of budget absorption in General Inspectorate of the Ministry of Home Affairs are caused by several factors, they are: there is revision in DIPA that is caused from government expenditure saving program and from the activities based on situations, conditions and needs when implementing; budget revision submission is not in accordance with the appointed time; the late submission of contract application to KPPN so it is as an impact on the budget disbursement process; the late of billing receipts

sent by third parties and the late of submissions to the Finance Department; the signatory official associated with the budget disbursement process is not in place (administration); the implementation of activities is not on schedule that impacts the target for achieving the realization of the budget is not in accordance.

II. LITERATUR REVIEW

A. Institutional Theory

Institutional theory based on certain premise, that the establishment of an organization or institution is caused by pressure from the institutional environment so as to be the cause of institutionalization.

Public Finance

Public finance theory states that government institutions need planning to allocate budget resources and distribute budgets.

B. Budget Absorption

Minister of finance regulation number 249 in 2011 said "budget absorption is one of indicator performance evaluation over implementation aspects." The budget absorption is as the element of finance accountability to the Government Agency Performance Accounting Report (LAKIP).

C. Factors those are influencing in Budget Absorption

Planning Factor

Based on Shah et. al. (2007) in Tofani et.al. (2020) states that "planning is very closely related to budget absorption because failed budgeting planning will result in the lack of government work programs that is indirectly adversely influence the government's performance."

• Administration Factor

Based on Putri (2014) in Tofani et.al. (2020) states that "administration becomes one of part development process, because the activity is done, it has a great influence to the development that is arranged in government system."

• Human Resources Factor

Based on Tofani et.al. (2020) states that "Human resources are highly influential in the absorption of budgetsat the working unit level, especially the human resources of financial manager, human resources in the budget process are closely related to the capacity and ability of individuals to perform their each respective functions and roles in policy making and financial management of government agencies."

• Goods/Services Procurement Factor

Presidential Regulation number 16 in 2018 about Procurement of goods/services states "users of service goods must fulfill the requirements that has specified."

• Regulation Factor

Based on Oktaliza et.al. (2020) states that "regulation is regulasi merupakan a set of rules that are deliberately made to be as guidelines for conducting an activity and have the power of law."

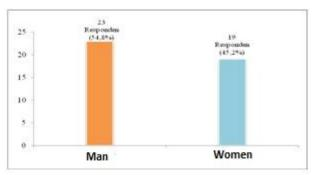
III. RESEARCH METHOD

This research uses qualitative approach and it is *explanatory research*. There are five *independent variable*. They are planning, administration, Human resources, goods/services procurement and one dependent variable. It is the delay of spending budget absorption.

The population in this research are the employees at the General Inspectorate in the Ministry of Home Affairs. The sampling Method usessaturated sampling techniques. The total population are the financial managers, the finance department, the planning department, the general department and employing department, they are 42 people with *Structural Equation Model* Approach, with *measurement model* by Smart PLS program vertion 3.

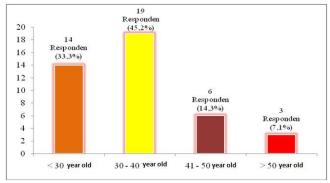
IV. DISCUSSIONAND RESULT

As the beginning of analysis program, first known answers to the characteristics of respondents are grouped on the basis of age, gender, education, and length of work.



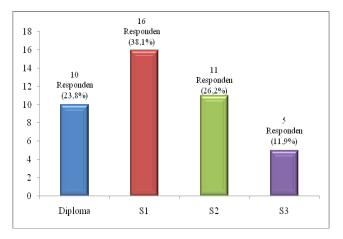
Picture 1 Respondent ProfileBased onGender

Male respondent is 23 (54.8%) and women respondent 19 (45.2%).



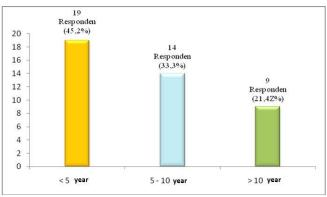
Picture 2 Respondent ProfileBased onAge

It can be explained the majority of respondent ages are 30-40 years old, those are 19 respondent (45,2%), the respondents are under 30 years old, they are 14 respondent (33,3%) and the respondents are 41-50 years old, they are 6 respondent, while the remaining are 3 respondents, those are over the age of 50.



Picture 3
RespondentProfileBased on The Education

It can be known, the majority of respondents are undergraduate program (S1), they are 16 respondents (38,1%), followed by graduate program (S2), they are 11 respondents (26,2%) and Diploma program, they are 10 respondents (23,8%). While, the remaining are5 respondents(11,9%) they are post graduate program (S3).



Picture 4
RespondentProfile Based onLength of Work

It can be known, the majority of respondents whose work less than five years are 19 people (45,2%), the respondents whose work in 5 up to 10 years are 14 people (33,3%) ,and the remaining are 9 people (21,42%), they answer if they have worked more than 10 years.

In accordance with the PLS method against the validity test of reflection indicators through two stages. First step is *convergentvalidity*test, it is validity test based on loading value of each construct factor and continued by discriminate validity test, it is validity test based on comparison.

A. Validity Test

Based on Gozali andLatan (2015) "an indicator is considered to have a high validity rate if it has a loading factor value greater than 0.70."

Table 2 Convergent Validity

Table 2 Convergent validity						
Variable	Indicator	Outer Loading Value	Terms	Description		
Planning factor <x1)< td=""><td>X1-1</td><td>0.874</td><td>>0,7</td><td>Valid</td></x1)<>	X1-1	0.874	>0,7	Valid		
	X1-2	0,851	>0,7	Valid		
	X1-2	0,852	>0,7	Valid		
	X1-4	0,865	>0,7	Valid		
	X1-5	0,897	>0,7	Valid		
Administration Factor	X2-1	0,815	>0,7	Valid		
	X2-2	0,899	>0,7	Valid		
	X2-2	0,838	>0,7	Valid		
	X2-4	0,720	>0,7	Valid		
Human Resources Factor	X3-1	0,869	>0,7	Valid		
<x3></x3>	X3-2	0,742	>0,7	Valid		
	X3-2	0,882	>0,7	Valid		
	X3-4	0,841	>0,7	Valid		
Goods and Services	X4-1	0,846	>0,7	Valid		
Procurement Factor <x4></x4>	X4-2	0,881	>0,7	Valid		
	X4-2	0,775	>0,7	Valid		
	X4-4	0,779	>0,7	Valid		
	X4-5	0,852	>0,7	Valid		
	X4-6	0,833	>0,7	Valid		
	X4-7	0,792	>0,7	Valid		
	X4-8	0,829	>0,7	Valid		
Regulation Factor	X5-1	0,863	>0,7	Valid		
	X5-2	0,950	>0,7	Valid		

	X5-3	0,775	>0,7	Valid
The delay of budget	Y-1	0,746	>0,7	Valid
absorption	Y-2	0,775	>0,7	Valid
	Y-2	0,814	>0,7	Valid
	Y-4	0,864	>0,7	Valid
	Y-5	0,829	>0,7	Valid

So it can be known all the loading factor values of each indicator used > 0.70. This proves that all indicators used are valid or *convergent validity* has been fulfilled.

Then, to *convergentvalidity*test can be through from AVE value (Average Varience Extracted). AVE value is good if it has value > 0,50 (Ghozali & Latan, 2012). Here is the value of the AVE table:

Table 3 AVE (Average Variance Extraction) Model Research

Variabel	AVE Value
Planning Factor	0,684
Administration Factor	0,593
Human Resource Factor	0,697
Regulation Factor	0,746
Goods/Services Procurement Factor	0,655
Delay of Budget Absorption	0,655

Source: The Result of Analysis with SmartPLS 3.2.8 (2019)

The AVE Value of the research model of each variable is above 0.50, thus the AVE value for the discriminant validity test has been fulfilled for the next test.

B. Reliability Test

In accordance with PLS reliability method, the indicator for this observation is based on the *value ofcompositereliability* and *cronbach's* alpha on each indicator block. *Rule of thumb* composite reliability or nilai alpha value, it must > 0,7 although the value of 0.6 is acceptable.

Table4 Composite Reliability value from research model

Tuble: composite Remarkly value from rescaren model				
Variable	Composite Reliabity	Terms	Descripti on	
Planning Factor	0,914	> 0.7	Reliabel	
Administration Factor	0,853	> 0.7	Reliabel	
Human Resource Factor	0,902	> 0.7	Reliabel	
Regulation Factor	0,897	> 0.7	Reliabel	
Goods/Services Procurement Factor	0,937	> 0.7	Reliabel	
Delay of Budget Absorption	0,893	> 0.7	Reliabel	

Source: The result of Analysis uses SmartPLS 3.2.8 (2019)

The *composite reliability* value of the research model shows each variable already has *composite reliability* value > 0.7, so that it can be drawn conclusions if the research model already fulfills the value of *composite reliability*.

The next reliability test is *Cronbach'salpha* value test, and the construct is called reliabel when *Cronbach'salpha* value is above 0.60(Ghozali, 2012).

Table 5 Cronbach's Alpha Value from Research Model

Variable	Cronbach's Alpha	Terns	Description	
Planning Factor	0,881	> 0.6	Reliabel	
Administration Factor	0,772	> 0.6	Reliabel	
Human Resource Factor	0,854	> 0.6	Reliabel	
Regulation Factor	0,924	> 0.6	Reliabel	
Goods and Services Procurement Factor	0,826	> 0.6	Reliabel	
Delay of Budget Absorption	0,849	> 0.6	Reliabel	

Source: The result of Analysis uses SmartPLS 3.2.7 (2019)

Value of cronbach's alphafrom the research model seen each variables that has been valued cronbach's alpha>0.6. So it can be taken the conclusion of the research model already fulfilled the value of cronbach's alpha. Based on the model, it can be conclused if the model has been fulfilled the criteria of Composite Reliability and Cronbach's Alpha, so the research model has been fulfilled reliability criteria and as a reliable and reliable measuring instrument.

C. Coefficient of determination Test / R Square (R2)

Evaluation of inner models is known from the determination coefficient, the goal is to measure how far the model is capable explaining the variance of dependent variables. tujuannyasebagai

pengukuranseberapajauhkemampuan model untukmenerangkanvariansi variable dependen. According to Chin (1998) in Yamin and Kurniawan (2011) describes "the criteria of Limitation of R2 values in three classifications, they are namely R2 values = 0.67, 0.33, and 0.19, these are as subdtansial, moderate, and weak."

Table 6 R Square Value (R2) from Research Model

Construct	R-Square
Delay of Budget Absorption	0,965

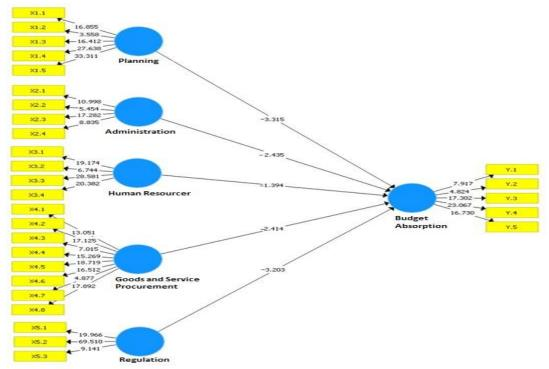
Source: Result of Analysis with Smart PLS 3.2.8 (2019)

The relationship of construction based on R-square value on variable budget absorption delay (Y) is 0.965, this indicateshown that 96.5% variable budget absorption delay (Y) may be influenced by variable factor planning (X1), administrative factor (X2), HumanResource factor (X3), procurement factor of goods and services (X4), and regulatory factor (X5) as together (simultaneously), while the remaining 3,5% is influenced by others variable.

D. Hypothesis Test

Hypothesis test between constructs by *bootstrap* sampling method. Hypothesis test by Smart PLS 3.2.8 can be

known from *Path Coefficient* value, that is t-statistic value from the relationship between the variable.



Picture 5
Structural Model Testing (T-Values)

Can be explained with table 7:

Table 7 PathValue of Coefficient, t-Statistic, dan P-Value

	OriginalSample (O)	Mean Sample (M)	Standard Dev. (STDEV)	T Statistic (O/STDEV)	P Values
Planning ->Budget Absorption	-0,136	0,129	0,041	-3,315	0,001
Administration ->Budget Absorption	-0,203	0,207	0,083	-2,435	0,015
Human Resources ->Budget Absorption	-0,132	0,154	0,095	-1,394	0,164
goods and services procurement& Jasa - >Budget Absorption	-0,300	0,267	0,124	-2,414	0,016
Regulation ->Budget Absorption	-0,290	0,302	0,090	-3,203	0,001

Source: The Result of Analysis uses SmartPLS 3.2.8 (2019)

The result of hypothesis test uses software of Smart PLS 3.2.8. is explained as follows :

First Hypothesis (H1)

T statistics value is -3,315 > t table value = 2,030, and the P-Values = 0,001 < α = 0,05. Original value sample is -0,136, it means if the variable of planning factor has negative to budget absorption delay variable, that is 13,6%.

Second Hypothesis (H2)

T statistics value is -2,435 > t tabel value = 2,030, and P-Values = 0,015 < α = 0,05. Original value sample is -0,203, it means if the variable of administration has negative influnced to budget absorption delay variable, that is 20,3%.

Third Hypothesis (H3)

T statistics value is -1,394 <t tablevalue = 2,030, and the value of P-Values = 0,164 > α = 0,05. The original value sample is -0,132, it means Human resources variable has negative influenced budget absorption delay variable, that is13,2%.

Forth Hypothesis (H4)

T statistics value is -2,414 > t table value = 2,030, and the value of P-Values = 0,016 < α = 0,05. The original value sample is -0,300, it means procurement of goods and services variable has negative influenced budget absorption delay variable, that is 30%.

Fifth Hypothesis (H5)

T statistics value is -3,203 > t table value = 2,030, dan the value of P-Values = 0,001 < α = 0,05. The original value sample is -0,290, it means regulation factor variable has negative influenced budget absorption delay variable, that is 29%.

V. CONCLUSION

A. Conclusion

Based on the result of research and discussion that has described in previous chapter, it can be concluded:

- 1. Planning factor proved to have negative and significant influence inthedelay of budget in General inspectorate of the Ministry of Home Affairs.
- 2. Administration factor proved to have negative and significant influence in the delay of budget in General inspectorate of the Ministry of Home Affairs.
- 3. Human Resources proved that is not significant in the delay of budget in General inspectorate of the Ministry of Home Affairs.
- 4. Goods and servicesprocurement factor proved to have negative and significant influence in the delay of budget in General inspectorate of the Ministry of Home Affairs.
- 5. Regulation factor proved to have negative and significant influence in the delay of budget in General inspectorate of the Ministry of Home Affairs.

B. Suggestion

For Management

- 1. The thing that should be noticed by management is to make a work plan document and budget that is arranged based on planning and allocating budget(pagu budget). For better budget planning, it is a good idea to involve each working unit to create a budget plan by adjusting the task or activities of each work unit by creating a work paper or schedule of activities to be carried out during the one-year allocation budget (pagubadget) taking into account the availability of existing funds. If the budget calculation has been done according to the schedule or activities there is an over budget, it is good that the budget that cannot be realized until the end of the budget year can be moved to another work unit that may still have a budget shortfall.
- 2. Therefore, it is advisable to the management to pay attention about the administrative process by utilizing a good and clear information system.
- 3. It is recommended to the management to maintain and improve the quality of human resources as well by paying attention to the area of expertise.
- 4. It is recommended to the management to pay more attention the time in the processing of marking contract documents by procurement officials.
- 5. It is recommended to the management to provide guidance regarding the regulations set out in the organization/agency.

For the Next Reseracher

- 1. The next researchers can add other variables that can influence in the delay of spending budget absorption.
- 2. The next researchers can use different object of research.
- 3. The sample of research is recommended using more sample.

REFERENCES

- [1]. Ali, Faried Ali, 2012. Studi Analisa Kebijakan (Konsep), Teori&AplikasiSampel Teknik Analisa KebijakanPemerintahan, Bandung:Aditama
- [2]. Alumbida, Saerang, Ilat 2016. PengaruhPerencanaan, Kapasitas
 SDM&KomitmenOrganisasiterhadapPenyerapanAngg aranBelanja Daerah pada PemerintahKabupatenKepulauanTalaud. Program PascaSarjanaUnsrat, Manado darihttp://ejournal.unsrat.ac.id.
- [3]. Andreea, Monica Predonu., dan Monica, Gabriela Gherman 2013. The role of the Government in the absorption of the European Funds in Romania. International Journal of Academic Research in Economics and Management Sciences, Vol. 2013, No.4. pp. 142-147.
- [4]. Andrianti, Reny. 2019. Factors Affect Budget Absorption In Government Institutions Of Indonesia, 2017. Journal of Governace and Public Policy, Volume. 6 Nomor. 2 pp. 102 109.
- [5]. Asmara, Anton., Sularso, Raden Andi., dan Sayekti, Yosefa. 2018. The Influence Of Perception Of Budget Planning And Budget Implementation On Budget Performance Through Application Of Budget Expenditure In Public Healt Department Bondowoso District. International Journal Of Research Science & Management, Vol. 5, No. 2.
- [6]. Di Maggio, P.J. dan W.W. Powel 1983. The Iron Cage Revisited ;Institusional Isomorphism & Collective Rationallity in Organizational Field, American Sociological Review 48 (2): 147-160..
- [7]. Erlina., Saputra, Ari., dan Muda, Iskandar. 2017. The Analysis of the influencing factors of Budget Absorption, International Journal of Economic Research, Vol 14 NO 12, pp 287-300.
- [8]. Friyani, Rita dan Hernando, Riski 2019. Determinant of the Effectivenes of Implementation Performance Based-Budgeting and Budget Absorption in Local Governments. Sriwijaya International Journal of Dynamic Economics And Business, Vol. 03, No. 03, pp. 213-226.
- [9]. Hasni, NanikTsania dan Basukianto. (2016). AnalisisFaktor-faktor yang MempengaruhiPenyerapanAnggaran Pada PemdaKabupatenBatang. ISSN: 1693-9727
- [10]. Hassan, Said Maalim., and Simiyu, Eddie. 2018. Public Financial Management Practices Effect on Budgetary Absorption in Mandera County, Kenya. International Journal of Current Aspects in Finance, Vol. IV, Issue. 2, pp. 119-132.

- [11]. Juliani. Dian 2014. PengaruhFaktor-faktorKontekstualTerhadapPersepsianPenyerapanAng garanTerkaitPengadaanBarang/Jasa. Yogyakarta: FE UGM.
- [12]. Miliasih, Retno 2012. AnalisisKeterlambatanPenyerapanAnggaranBelanjaSat uanKerjaLembaga/Kementerian TA 2010 di Wilayah Pembayaran KPPN Pekanbaru. Universitas Indonesia.
- [13]. Muhsin, Muhammad, Halim, Abdul. 2014. ManajemenPenyerapanAnggarandalamManajemenKe uanganSektorPublikProblematikaPenerimaan Dan PengeluaranPemerintah (AnggaranPendapatan dan Belanja Negara/ Daerah). PenerbitSalembaEmpat
- [14]. Murtini 2009. Faktor-faktor Yang MempengaruhiRendahnyaPenyerapanRealisasiAnggar anDepartemen Perindustrian Republik Indonesia Periode 2008. Tesis. Jakarta: Universitas Bina Nusantara. Online. (http://thesis.binus.ac.id), diaksestanggal 9 Februari 2012
- [15]. Musnawati ,YesiMutiaBasri&Nasrizal. (2019). AnalisisFaktor-faktor Yang MempengaruhiKeterlambatanPenyerapanAnggaranBel anjaSarker KanwilKemenag Prov. Riau Tahun 2017
- [16]. Nordiawan, Deddi 2009, AkuntansiPemerintahan. Jakarta:SalembaEmpat
- [17]. Nur Handayani. 2017. Pengaruh DAU dan PAD terhadapBelanja Darah pada Kab/Kota Jawa Timur. JurnalIlmu&RisetAkuntansi. ISSN 2460-0585.
- [18]. Oktaliza, Yola, Muhammad Ahyaruddin, Annie Mustika Putri. (2020). AnalisisFaktor-Faktor yang MempengaruhiPenyerapanAnggaranBelanja di DinasPekerjaanUmum dan Penataan Ruang Provinsi Riau. Muhammadiyah Riau Accounting and Business Journal 1(2) April 2020
- [19]. Sari, LuhGede Eka, Yuesti, Anik., Sudja, I Nengah., dan Kepramareni, Putu 2019. Analysis of Budget Planning, Competence of Human Resources and Implementation of the ViiiLldikti Region Budget with Organizational Commitment as A Moderation. International Journal of Contemporary Research and Review. Vol. 10, Issue. 02, pp. 21273-21287.
- [20]. Selznicj, Philip. 1948. Foundation of The Theory of Organization. American Sociological Review 13 (1): 25-35
- [21]. Siswanto, AdrianusDwi d& Sri Lestari Rahayu 2011. FaktorfaktorPenyebabRendahnyaPenyerapanBelanjaLembag a/Kementerian T.A. 2010. Policy Paper PusatKebijakan APBN, Jakarta...
- [22]. Thomas, NakitareIsokat. 2018. Factors Influencing Absorption Of Budgeted Funds In The Kenyan Public Sector.
- [23]. Toni 2011, Faktor-faktor yang MempengaryhiDayaSerapAnggaran pada KPPN Bandung.
- [24]. Widianingrum, Desik. Kustono, Sri Alwa. Suryaningsih, IkaBArkah 2017. Faktor-faktor yang MempengaruhiPenyerapanAnggaran Saker Perangkat Daerah di PemkabSitubondo. JurnalBisnis&Manajemen..

- [25]. Zainuddin., Bastaman, Aam., dan Bross, Noverdi. 2020. Determinant Factors Affecting Training Budget Absorption Performance: A Conceptual Model. Global Scientific Journals, Vol. 8, No. 2.
- [26]. Zakaria, Zoundi, 2015. The Absorptions and Spending Capacity of Aid in The Economic Community of West African States. Munich Personal RePEc Archive.
- [27]. Zweni, Abongile Goodman 2017. Factors Affecting Management of Budget at A Departement In The Western Cape Government, South Africa. Cape Penisula University of Technology.