Machine Learning Based Intelligent System for Predicting Heart Disease

Ritwik Sharma, Yash Singhai

Abstract:- Coronary illness finding has turned into a troublesome assignment in the field of medication. This analysis relies upon an intensive and precise investigation of the patient's clinical tests information on the wellbeing history of a person. The colossal improvement in the field of AI target creating astute mechanized frameworks which helps the clinical specialists in foreseeing as well as settling on choices regarding the sickness. Such a mechanized framework for clinical conclusion would improve convenient clinical consideration followed by appropriate ensuing treatment along these lines bringing about critical life saving. Joining the strategies of characterization in these astute frameworks accomplish at exact determination. Neural Networks has arisen as a technique for grouping. significant Multi-facet Perceptron Neural Network with Back-proliferation has been utilized as the preparation calculation in this work. This paper proposes an indicative framework for anticipating coronary illness. For analysis of coronary illness 14 huge characteristics are utilized in proposed framework according to the clinical writing. The outcomes arranged clearly demonstrate that the planned indicative framework is equipped for foreseeing the gamble level of coronary illness successfully when contrasted with different methodologies.

Keyword:- Neural Network; Perception; Back-Propagation.

I. INTRODUCTION

The most convoluted and complex undertaking in the field of clinical sciences is the expectation of coronary illness. Heart is viewed as the most fundamental organ of the human body [1]. There is an extraordinary need in foreseeing the level and earnestness of coronary illness that give an exact treatment to the patients. Coronary illness can be alluded to different circumstances that lead to strange working of heart, which might include veins, corridors and so on Successful determination of coronary illness brings about a proper treatment to a patient. This requires a profound investigation of cardiovascular examination of the patient that incorporates manifestations, for example, chest torment chest snugness, chest tension, and uneasiness in breathing, deadness and so forth [2]. The cardiovascular conclusion includes specific choices to be taken in light of the wellbeing history and the clinical test aftereffects of an individual [11]. The course of independent direction is a provoking assignment to the clinical professionals which must be done precisely and productively where a simple carelessness might prompt the existence hazard of a patient.

For appropriate and precise conclusion there should be an astute computerized framework that should help clinical experts in settling on choices in light of the current indications and clinical history of a patient [3, 10].

This paper proposed a savvy robotized framework joining the methods of information mining with AI to decide. Clinical specialists are being helped by the robotized frameworks for giving compelling treatment [18]. Information mining strategies includes a blend of factual strategies with AI calculations. Data mining procedures help the framework in investigating the side effects and AI techniques help in anticipating the illness in view of the examination performed [13,20]. The upside of this mechanized framework is that it predicts the sickness in a less measure of time also in less expense. Subsequently, more exploration is completed in the field of machine insight to ad lib the framework for a compelling forecast. This paper proposed a smart framework created utilizing the idea of Multilayer Perceptron Neural Network with Back spread calculation, as a professional requirements to settle on a choice from different sources of info like current and past clinical history of a patient. Neural organizations are ended up being viable in settling on choices by foreseeing the information. As the information sources utilized in foreseeing the infection are more in number and finding must be performed at various stages, Multilayer Perceptron based neural organizations are utilized in this proposed framework. Neural Network broadens its prescient capacity at various progressive levels in a multifaceted design of organizations. This complex design helps in choosing highlights from the dataset at various scales to refine them into more explicit elements. To work with this, the idea of Multi-layer Perceptron Neural Network has been presented through the execution of Back-spread calculation for effective determination of coronary illness. In this paper, 14 credits are utilized as contributions for preparing the arrangement of neural organizations for diagnosing coronary illness hazard level utilizing diverse organization.

Conventional diagnosing approaches have no appropriate computerized devices use with the end goal of coronary illness symptomatic framework. The generally utilized information digging calculations for anticipating infections are:

- Hereditary calculation
- K-implies calculation
- MAFIA calculation

A few strategies proposed the execution of order calculations in finding of coronary illness and came about with an exactness of 88.33%.

They utilized calculations, for example, Naive Bayes calculation, Decision list calculation and KNN calculation with the ECG ascribes and clinical indications to identify the coronary illness. Arrangement is a two-venture process. The initial step is a learning step where an arrangement model is developed. Furthermore a last model is made in the second step for the expectation of class names for the given information [6].

Choice Tree Induction:

A tree like construction is a choice tree, the root hub is the highest hub a characteristic is tried on inner hub, result of the test is addressed on branch, and a class name is signified by leaf hub [14].

➤ Gullible Bayes Algorithm:

This depends on the Bayes hypothesis. Despite the fact that the datasets are bigger in size this technique can create extremely high grouping exactness. This calculation utilizes class contingent autonomy and has capacity to advance rapidly.

> Arbitrary Forests:

Here every classifier is a choice tree and uses group learning calculation. The gathering of classifiers is a timberland and individual choice trees are created by haphazardly choosing the traits at every hub to part the tree [8,9].

Counterfeit Neural organizations:

The possibility of ANN depends on the human mind which comprises of neurons. A fake neural organization is developed with the information, yield and secret layers. A change in a layer is related with a weight. Input is taken care of to the info layer and the result of the result layer is contrasted and the information which gives the mistake pace of the loads in the neural organization [4].

Support Vector Machines:

SVM is one of the strategies of order which utilizes a directed learning component. The primary point of SVM is to utilize a decided hyper plane to isolate the two classes. When contrasted with different calculations this has a high preparation speed [7].

Direct Regression: It is a strategy for fitting the best line to the qualities present. In this manner to anticipate different properties one can involve each property in the dataset.

≻ K-NN:

K Nearest Neighbor calculation is utilized for characterization as well with respect to relapse. Here 'k' is the informational index things considered for the arrangement. Presently the necessary distance is determined utilizing Euclidian distance or Manhattan distance or any measurement according to the client's decision [12].

> Profound learning:

Data Mining is executed by Deep realizing which is a sub field of AI utilizing the counterfeit neural organizations. It works by developing back-propagation learning algorithm as mentioned in the Figure 1 below:

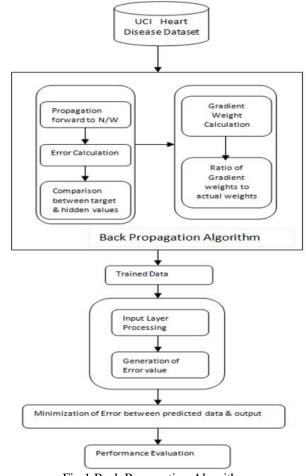


Fig 1 Back Propagation Algorithm

The exhibition of the created framework can be assessed by the accompanying measures. For every calculation the awareness, explicitness, accuracy [15,16,17,19] and exactness are seen which are depicted as follows

> Responsiveness:

Responsiveness is the genuine positive rate and is characterized as the quantity of positive tuples which are accurately grouped.

> Explicitness:

Explicitness is the negative rate is the quantity of negative tuples that are accurately arranged.

> Accuracy:

This is the small amount of genuine up-sides as opposed to the in general right outcomes is determined. models, for example, profound neural organizations and profound conviction organizations.

Many works brought about foreseeing coronary illness successfully however the exactness is underneath 90% that determines that the frameworks grew up until this point can't be utilized for the precise coronary illness expectation. The proposed framework targets working on the precision by carrying out diverse neural organizations. The exactness of

ISSN No:-2456-2165

the framework is introduced in the exploratory outcomes.

II. METHODOLOGY

The proposed framework executes the idea of diverse neural organizations as neural organizations are ended up being compelling for down to earth applications. This framework is handled in two stages: in the principal stage 14 clinical characteristics are taken care of as info and afterward the organization is prepared with preparing information by

> Precision

It is the level of the test tuples that are arranged appropriately by any calculation.

➢ Information Source

The coronary illness informational index has been referred to from UCI Repository, and it comprises of 303 records, 297 are finished and 6 with missing/obscure values[5].

S No	Attribute Name	Attribute Information			
1.	#3 (age)	Age of the patient in years.			
2.	#4 (sex)	Represented as a binary number. 1 = male. 0 = female.			
3.	#9 (cp)	Chest pain type. Values range from 1 to 4. Value 1: typical angina. Value 2: atypical angina. Value 3: non-anginal pain. Value 4: asymptomatic.			
4.	#10 (trestbps)	Resting blood pressure measured in mm Hg on admission to the hospital.			
5.	#12 (chol)	Serum cholesterol of the patient measured in mg/dl.			
6.	#16 (fbs)	Fasting blood sugar of the patient. If greater than 120 mg/dl the attribute value is (true), else the attribute value is 0 (false). Value 1 = true. Value 0 = false.			
7.	#19 (restecg)	Resting electrocardiographic results for the patient. This attribute can take 3 integer values 0, 1, or 2. Value 0: normal. Value 1: having ST-T wave abnormality (T wave inversions and/or ST elevation o depression of > 0.05 mV). Value 2: showing probable or definite left ventricular hypertrophy by Estes' criteri			
8.	#32 (thalach)	Maximum heart rate achieved of the patient.			
9.	#38 (exang)	Exercise induced angina. Values can be 0 or 1. Value 1 = yes. Value 0 = no.			
10.	#40 (oldpeak)	ST depression induced by exercise relative to rest.			
11.	#41 (slope)	Measure of slope for peak exercise. Values can be 1, 2, or 3. Value 1: up sloping. Value 2: flat. Value 3: down sloping.			
12.	#44 (ca)	Number of major vessels (0-3) colored by fluoroscopy. Attribute values can be 0 to 3.			
13.	#51 (thal)	Represents heart rate of the patient. It can take values 3, 6, or 7. Value 3 = normal. Value 6 = fixed defect. Value 7 = reversable defect			
14.	#58 (num)	Contains a numeric value between 0 and 4. Each value represents a heart disease or absence of all of them. Value 0 : < 50% diameter narrowing. (Absence of heart disease). Value 1 to 4:> 50% diameter narrowing. (Presence of different heart diseases).			

Table 1: Heart Disease Dataset

III. RESULT ANALYSIS

This proposed framework groups the coronary illness information into 5 classes sicknesses with 97.5% exactness utilizing back-spread calculation. In this paper, the forecast framework gives the better outcome with most noteworthy exactness of 98.58% for 20 neurons in secret layer with same Cleveland coronary illness data set. The complex perceptron dynamic framework implanted with further developed calculation ended up being viable by isolating its preparation dataset on various subsets with 82.8% exactness with running season of 5.97seconds. The forecast framework in this paper gives higher precision of 93.39% for 5 neurons in secret layer with running season of 3.86seconds. The exhibition of the proposed framework is contrasted and other characterization procedures and is classified as displayed in the outcome investigation. This shows that the proposed forecast framework shows better execution.

Performance Metrics	Sensitivity	Specificity	Precision	Accuracy
Decision Tree	75	90.9	87.5	83.6
Logistic Regression	85.7	84.8	82.8	85.2
Naïve Bayes Algorithm	92.9	87.9	86.7	90.2
Random Forests	82.1	87.9	85.2	85.2
Support Vector Machines	74.47	0	76.57	76.57
Generalized Linear Model	85.7	84.8	82.8	85.2
Gradient Boosted Trees	89.3	87.9	86.2	85.2
Deep Learning	92.9	84.8	83.9	88.5
MLPNN-Proposed Algorithm	92	92.5	90	94

 Table 2: Performance investigation in the wake of applying different and proposed calculations on dataset

The above table, Table 2 portrays the different exhibition measurements of the order calculations Decision tree, Logistic Regression, Naïve Bayes, Random woods, Support Vector Machines, Generalized Liner Model, Gradient Boosted Trees, Deep Learning and MLPNN models on the Heart Disease dataset

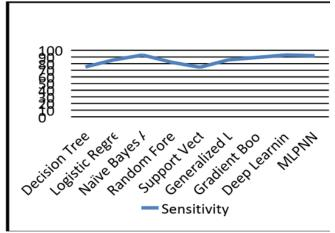
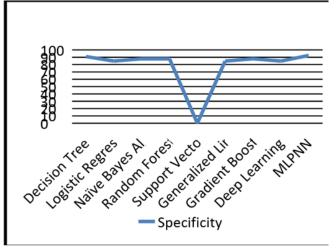


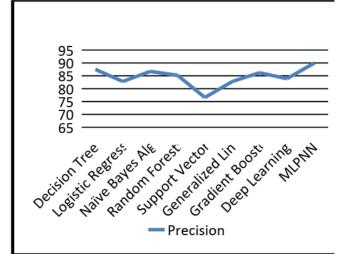
Fig 2: Graphical portrayal of Sensitivity

The above diagram, <u>Figure 2</u> portrays that Naïve Bayes, Random woods Deep Learning and MLPNN models have the most noteworthy awareness.

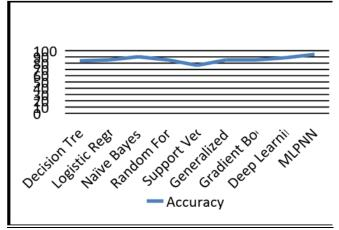
ISSN No:-2456-2165



The above diagram, <u>Figure 3</u> portrays that the MLPNN has the most noteworthy explicitness when contrasted with different classifiers.



The above chart, Figure 4 portrays that the calculations Decision tree, Naïve Bayes, Gradient Boosted Trees and MLPNN models classifiers have the most noteworthy accuracy.



<u>Fig 5:</u> Graphical portrayal of Accuracy The above chart, Figure 5 portrays that the Naive Bayes and MLPNN have the most noteworthy precision when contrasted with different calculations.

IV. CONCLUSION

The proposed arrangement of coronary illness expectation with fitting finding has been built out utilizing Multilayer Perceptron Neural Network. For viable forecast, back engendering calculation was applied to prepare the information and look at the boundaries iteratively. The spread calculation has been rehashed until least mistake rate was noticed. What's more it is very obvious from the outcomes introduced in the past segment that the precision rate is amplified. It is demonstrated from the outcomes that the proposed technique really predicts the coronary illness through the 14 credits when contrasted with different methodologies. This work can be stretched out to foresee and investigate the level of the sickness by thinking about more ascribes.

REFERENCES

- Chaitrali S. Dangare, Sulabha S. Apte, "Improved Study of Heart Disease Prediction System using Data Mining Classification Techniques", International Journal of Computer Applications (0975 – 888)Volume 47–No.10, June 2012.
- [2]. K.Srinivas, Dr.G.Raghavendra Rao, Dr. A.Govardhan, "Analysis of Coronary Heart Disease and Prediction of Heart Attack in Coal Mining Regions Using Data Mining Techniques", The 5th International Conference on Computer Science & Education Hefei, China. August 24–27, 2010.
- [3]. R. Das, I. Turkoglu, and A. Sengur, "Effective diagnosis of heart disease through neural networks ensembles," Expert Syst. Appl., vol.36, no. 4, pp. 7675–7680, 2009.
- [4]. Yanwei Xing, Jie Wang and Zhihong Zhao, "Combination data mining methods with new medical data to predicting outcome of Coronary Heart Disease", 2007 International Conference on Convergence Information Technology.
- [5]. UCI Machine Learning Repository [homepage on the Internet]. Arlington: The Association; 2006 [updated 1996 Dec 3; cited 2011 Feb 2], Available from: <u>http://archive.ics.uci.edu/ml/datasets/Heart+Disease</u>
- [6]. Jiawei Han, Micheline Kamber & Jian Pei-Data Mining: Concepts and Techniques; 3rd ed; 2011.
- [7]. Shadman Nashif, Md. Rakib Raihan, Md. Rasedul Islam, Mohammad Hasan Imam, "Heart Disease Detection by Using Machine Learning Algorithms and a Real-Time Cardiovascular Health Monitoring System", World Journal of Engineering and Technology, 2018, 6, 854-873.
- [8]. Hazra, A., Mandal, S., Gupta, A. and Mukherjee, A. (2017) Heart Disease Diagnosis and Prediction Using Machine Learning and Data
- [9]. Mining Techniques: A Review. Advances in Computational Sciences and Technology, 10, 2137-2159.
- [10]. Patel, J., Upadhyay, P. and Patel, D. (2016) Heart Disease Prediction Using Machine learning and Data Mining Technique. Journals of Computer Science & Electronics, 7, 129-137.

[11]. Chavan Patil, A.B. and Sonawane, P. (2017) To Predict Heart Disease Risk and Medications Using Data Mining Techniques with an IoT Based Monitoring System for Post-Operative Heart Disease Patients. International Journal on Emerging Trends in Technology (IJETT)